Polyethylene Tubing



Excellent chemical and heat resistance

Using materials compliant with Japan Food Sanitation Act, US FDA, and Regulation (EU) No. 10/2011^{*1}

*1 Using materials posted in the positive list


Operating temperature range

A wide temperature range allows for a wide range of applications. Air, Inert gas: -45 to 80°C Water: 0 to 80°C (No freezing)



Application Examples



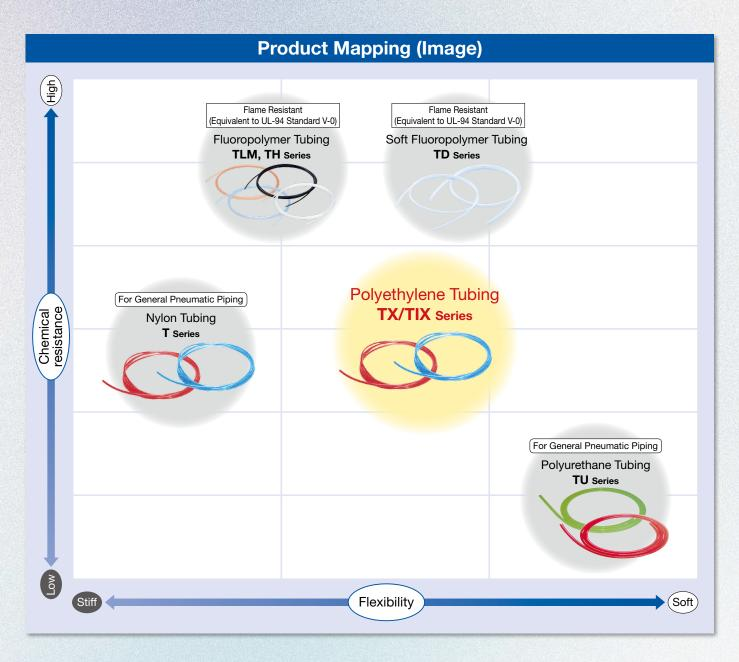



* Please use the product in accordance with the specifications provided in the catalogs/operation manuals. It is your responsibility to check the suitability for your workpiece and equipment.





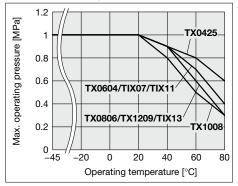
Polyethylene Tubing TX/TIX Series



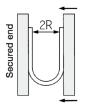


Polyethylene Tubing **TX/TIX Series**

Max. Operating Pressure



How to measure the minimum bending radius



At a temperature of 20°C, the tubing is bent into a U shape with one end fixed in position and the other end is gradually moved closer to the other end. The 2R measurement is made at the point where there is a 10% change in the outer diameter of the tube.

Precautions

Be sure to read this before handling the products. For the safety instructions and the fitting/tubing precautions, refer to the "Handling Precautions for SMC Products" and the "Operation Manual" found on the SMC website: https://www.smcworld.com

Selection

Caution

- When the tubing media is liquid, assure that the surge pressure does not exceed the max. operating pressure. Surge pressures higher than the max. operating pressure can result in broken fittings or ruptured tubing. Furthermore, an abnormal temperature increase due to adiabatic compression can also result in ruptured tubing.
- 2. Avoid using the tubing in conditions whereby it will thrash about.
- 3. Following long-term usage or under hightemperature conditions, leaking may occur due to material deterioration over time. Assure that periodic inspections are made and if any leaks are found, please replace with new tubing immediately.

Model						•	–20 m rc	oll □- [.]	100 m roll
	Metric size: TX Series					Inch size: TIX Series			
Model		TX0425	TX0604	TX0806	TX1008	TX1209	TIX07	TIX11	TIX13
O.D. [mm]		4	6	8	10	12	6.35	9.53	12.7
I.D. [mm]		2.5	4	6	8	9	3.95	6.33	9.5
Color	Black (B)	-•			-•		-•		— <u></u>
	White (W)	— — —	-•	-•	-•	— • —	— • —	— <u></u> —	— <u></u> —
	Red (R)	— • —	— • —	— <u></u> —	— • —	— <u></u>	— •]—	— • —	— • —
	Blue (BU)								∳
	Yellow (Y)								_ — •
	Green (G)	•		-					_ • _
Specifications									
Fluid and applicable Fluid		Air, Water, Inert gas							
fittings*1	Applicable fittings	Stainless steel 316 insert fittings KFG2 series							
	20°C or less	1.0	1.0	1.0	1.0	1.0	1.0	1.0	1.0
Max. operating pressure	40°C	0.9	0.9	0.9	0.8	0.9	0.9	0.9	0.9
[MPa]	60°C	0.8	0.7	0.6	0.5	0.6	0.7	0.7	0.6
- •	80°C	0.6	0.4	0.3	0.3	0.3	0.4	0.4	0.3
Operating vacuum pressu	ire kPa	-101.3							
Min. bending radius [mm]	*2 Recommended radius	13	22	34	59	55	28	37	60
Operating temperature		Air, Inert gas: –45 to 80°C Water: 0 to 80°C (No freezing)							
Material*3		Polyethylene							

*1 Assure that the tubing is only used under either the tubing or fitting max. operating pressure and temperature.

*2 The values of the min. bending radius are only representative values when measured as shown to the left.

Assure that the tubing is used above the recommended min. bending radius. The tubing will be abnormally bent when used under the recommended min. bending radius.

*3 Please note that polyethylene resin has poor resistance to mineral oil based oils and they can be absorbed into the resin.

How to Order TX0604 B - 20 Tubing model Color Symbol Color В Black (Opaque) W White (Material color) Red (Translucent) R BU Blue (Translucent) Yellow (Translucent) Υ Green (Translucent) G Length per roll Symbol Length 20 20 m roll 100 100 m roll

Applicable Fluid List

Refer to the **SMC website** for chemical resistance of polyethylene resin.

Scan or click here for details.

RoHS





These safety instructions are intended to prevent hazardous situations and/or equipment damage. These instructions indicate the level of potential hazard with the labels of "Caution," "Warning" or "Danger." They are all important notes for safety and must be followed in addition to International Standards (ISO/IEC)*1), and other safety regulations.

н

Danger : Danger indicates a hazard with a high level of risk which, if not avoided, will result in death or serious injury. Marning: Warning indicates a hazard with a medium level of risk which, if not avoided, could result in death or serious injury.

Caution: Caution indicates a hazard with a low level of risk which, if not avoided, could result in minor or moderate injury.

A Warning

1. The compatibility of the product is the responsibility of the person who designs the equipment or decides its specifications.

Since the product specified here is used under various operating conditions, its compatibility with specific equipment must be decided by the person who designs the equipment or decides its specifications based on necessary analysis and test results. The expected performance and safety assurance of the equipment will be the responsibility of the person who has determined its compatibility with the product. This person should also continuously review all specifications of the product referring to its latest catalog information, with a view to giving due consideration to any possibility of equipment failure when configuring the equipment.

2. Only personnel with appropriate training should operate machinery and equipment.

The product specified here may become unsafe if handled incorrectly. The assembly, operation and maintenance of machines or equipment including our products must be performed by an operator who is appropriately trained and experienced.

- 3. Do not service or attempt to remove product and machinery/ equipment until safety is confirmed.
 - 1. The inspection and maintenance of machinery/equipment should only be performed after measures to prevent falling or runaway of the driven objects have been confirmed.
 - 2. When the product is to be removed, confirm that the safety measures as mentioned above are implemented and the power from any appropriate source is cut, and read and understand the specific product precautions of all relevant products carefully.
 - 3. Before machinery/equipment is restarted, take measures to prevent unexpected operation and malfunction.
- 4. SMC products cannot be used beyond their specifications. They are not developed, designed, and manufactured to be used under the following conditions or environments. Use under such conditions or environments is not allowed.
 - 1. Conditions and environments outside of the given specifications, or use outdoors or in a place exposed to direct sunlight.
 - 2. Use for nuclear power, railways, aviation, space equipment, ships, vehicles, military application, equipment affecting human life, body, and property, combustion equipment, entertainment equipment, emergency shut-off circuits, press clutches, brake circuits, safety equipment, etc., and use for applications that do not conform to standard specifications such as catalogs and operation manuals.
 - 3. Use for interlock circuits, except for use with double interlock such as installing a mechanical protection function in case of failure. Please periodically inspect the product to confirm that the product is operating properly.

*1) ISO 4414: Pneumatic fluid power - General rules and safety requirements for systems and their components ISO 4413: Hydraulic fluid power - General rules and safety requirements for systems and their components IEC 60204-1: Safety of machinery - Electrical equipment of machines - Part 1: General requirements ISO 10218-1: Robots and robotic devices - Safety requirements for industrial robots - Part 1: Robots etc.

SMC develops, designs, and manufactures products to be used for automatic control equipment, and provides them for peaceful use in manufacturing industries.

Use in non-manufacturing industries is not allowed.

Products SMC manufactures and sells cannot be used for the purpose of transactions or certification specified in the Measurement Act of each country. The new Measurement Act prohibits use of any unit other than SI units in Japan.

Limited warranty and Disclaimer/ Compliance Requirements

The product used is subject to the following "Limited warranty and Disclaimer" and "Compliance Requirements".

Read and accept them before using the product.

Limited warranty and Disclaimer

- 1. The warranty period of the product is 1 year in service or 1.5 years after the product is delivered, whichever is first.*2) Also, the product may have specified durability, running distance or replacement parts. Please consult your nearest sales branch.
- 2. For any failure or damage reported within the warranty period which is clearly our responsibility, a replacement product or necessary parts will be provided. This limited warranty applies only to our product independently, and not to any other damage incurred due to the failure of the product.
- 3. Prior to using SMC products, please read and understand the warranty terms and disclaimers noted in the specified catalog for the particular products.
 - *2) Suction cups (Vacuum pads) are excluded from this 1 year warranty. A suction cup (vacuum pad) is a consumable part, so it is warranted for a year after it is delivered.

Also, even within the warranty period, the wear of a product due to the use of the suction cup (vacuum pad) or failure due to the deterioration of rubber material are not allowed by the limited warranty.

Compliance Requirements

- 1. The use of SMC products with production equipment for the manufacture of weapons of mass destruction (WMD) or any other weapon is strictly prohibited.
- 2. The exports of SMC products or technology from one country to another are governed by the relevant security laws and regulations of the countries involved in the transaction. Prior to the shipment of a SMC product to another country, assure that all local rules governing that export are known and followed.

A Safety Instructions Be sure to read the "Handling Precautions for SMC Products" (M-E03-3) and "Operation Manual" before use.

SMC Corporation https://www.smcworld.com

© 2025 SMC Corporation All Rights Reserved

Specifications are subject to change without prior notice and any obligation on the part of the manufacturer.